




For successful assembly of the **Playtop Home**

Follow this flight path


Instructions online at www.prevuepet.com



READ THESE INSTRUCTIONS!

Follow the enclosed Assembly Steps for a successful outcome. If you still have questions, we're here to help. Please contact our Prevue Customer Service team via email at :

customerservice@prevuepet.com



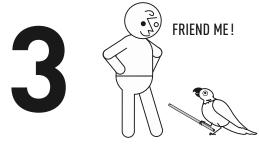
HELPFUL TOOLS

A hex key tool is included. You will need a small **Phillips** or **flathead screwdriver** (not included) for attaching the handles to the trays. You may find a small **adjustable wrench** (not included) useful when assembling the seed guards.

INCLUDED REQUIN



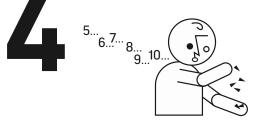




GO IT ALONE or FIND A FRIEND

By following these steps in the order presented, most will find the assembly of this cage easy for one person. Some may find a second person's assistance helpful in some areas. If you're unsure, ask a friend to assist!





REVIEW ALL PARTS & HARDWARE

After unpacking, review all parts and hardware and compare all components against the Parts List.

Please contact Prevue if any problems or issues arise.



For successful assembly of the **Playtop Home**

Follow this flight path

Instructions online at www.prevuepet.com



CARE FOR BIRDS

CAGE PLACEMENT

all color

Place the cage away from drafts and drafty areas and away from harsh or direct sun. Keep the cage away from strong fumes and odors.

ACTIVITY TOYS

Activity toys are vital for maintaining a bird's mental and physical well-being. Select a variety of toys to meet different instinctual activities — foraging & engagement, preening & pacification, physical & mental, and sound & movement.

Regularly rotate new and familiar toys through the cage. Do not overcrowd the cage environment. Periodically supervise birds at play and inspect toys for replenishment or replacement.

Prevue offers a wide range of activity toys in all shapes, textures and colors for birds of all sizes.

ACCESSORIES

Add or upgrade accessories to promote well-being:

- add variable-shape perches for foot health
- use cage covers to quiet and calm birds at night
- add cuttlebones and mineral blocks for beak and nail grooming

More ideas and useful accessories for birds and their cage environment can be found at www.prevuepet.com.

TRAVEL CARRIERS

Always keep an appropriate-size travel carrier on hand for emergencies, travel or for temporary housing when cleaning the cage. Prevue has several carrier styles available — from softcase to steel.

PREVUE PET PRODUCTS

<u>PHONE</u>	1 (312) 243-3624
<u>ONLINE</u>	www.prevuepet.com
EMAIL	customerservice@prevuepet.com

For more wonderful cages, toys, and accessories for birds, cats, chickens, rabbits, ferrets, dogs and small animals, visit www.prevuepet.com







CUSTOMER SUPPORT

For assistance or replacement parts, please contact Prevue Pet Products:

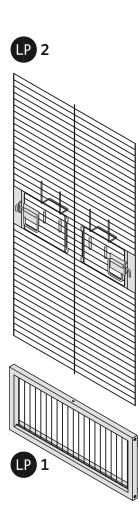
 PHONE
 1 (312) 243-3624

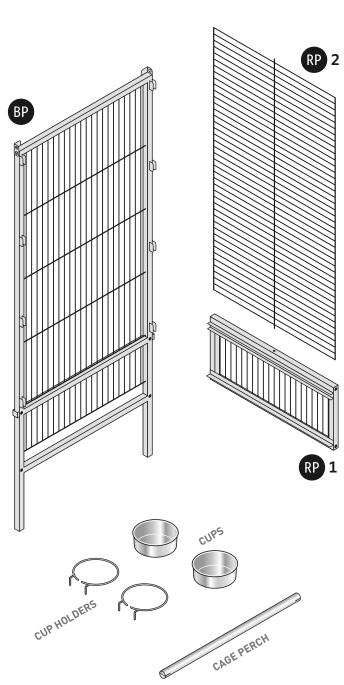
 ONLINE
 www.prevuepet.com

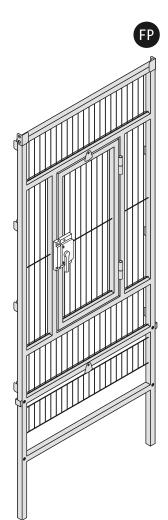
EMAIL customer service @ prevuepet.com

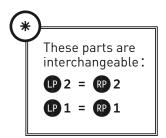
KEY:

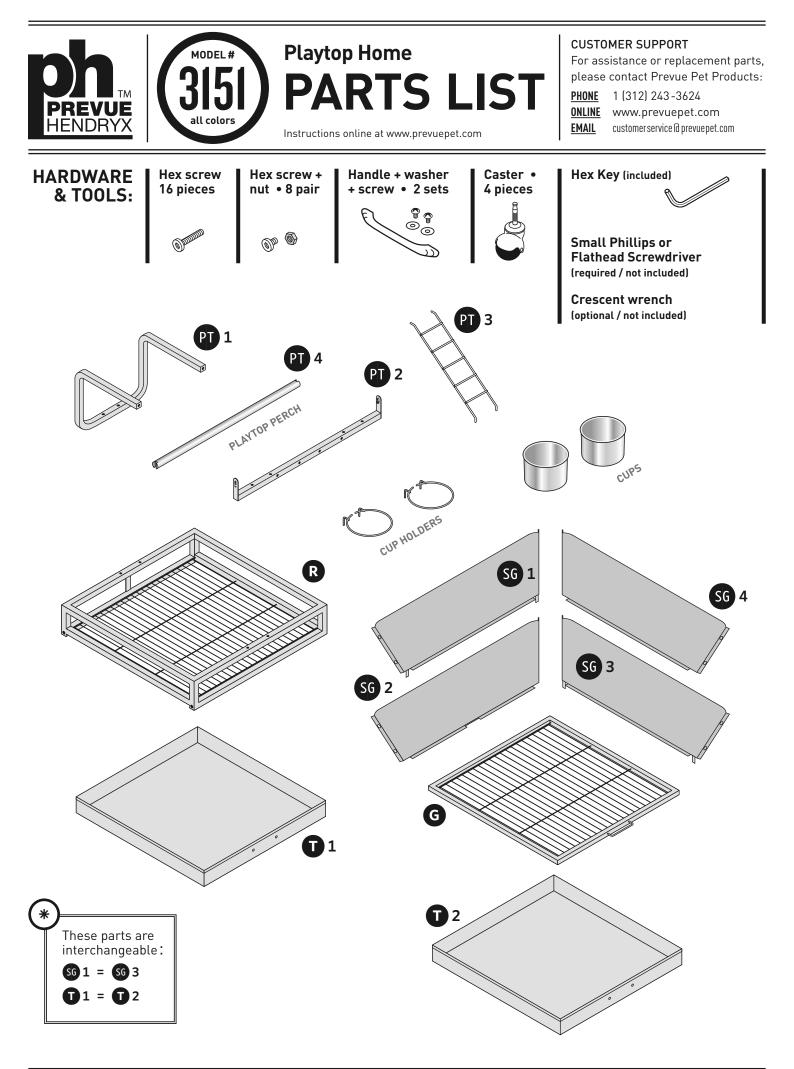
- LP = Left Side Panel
- BP = Back Panel
- RP = Right Side Panel
- FP = Front Panel
- PT = Playtop Component
- R = Roof
- G = Grille
- T = Tray
- SG = Seed Guard













CUSTOMER SUPPORT

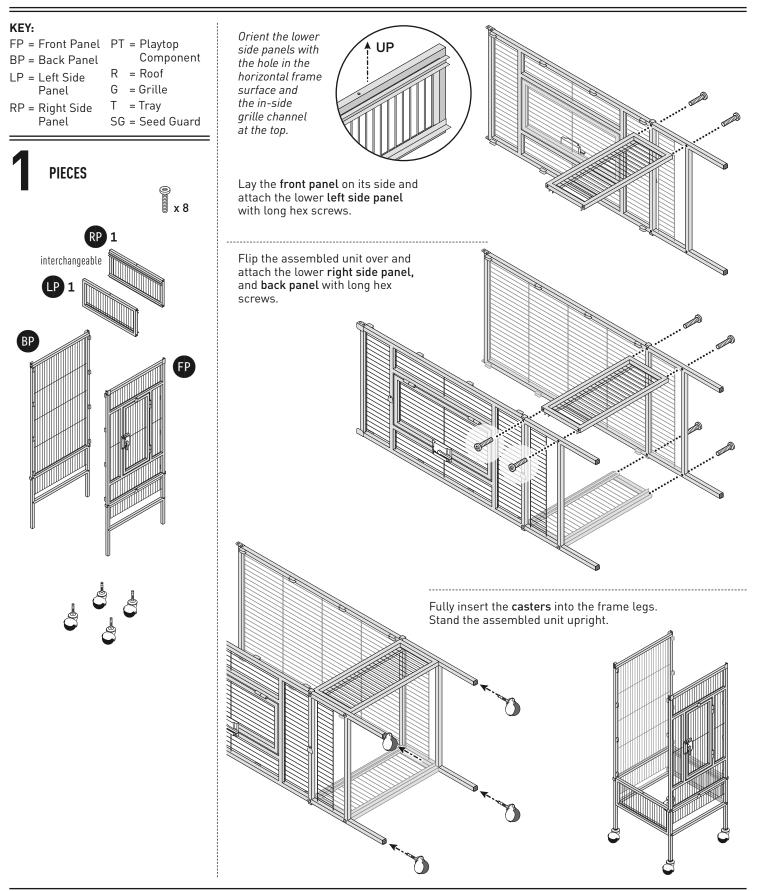
For assistance or replacement parts, please contact Prevue Pet Products:

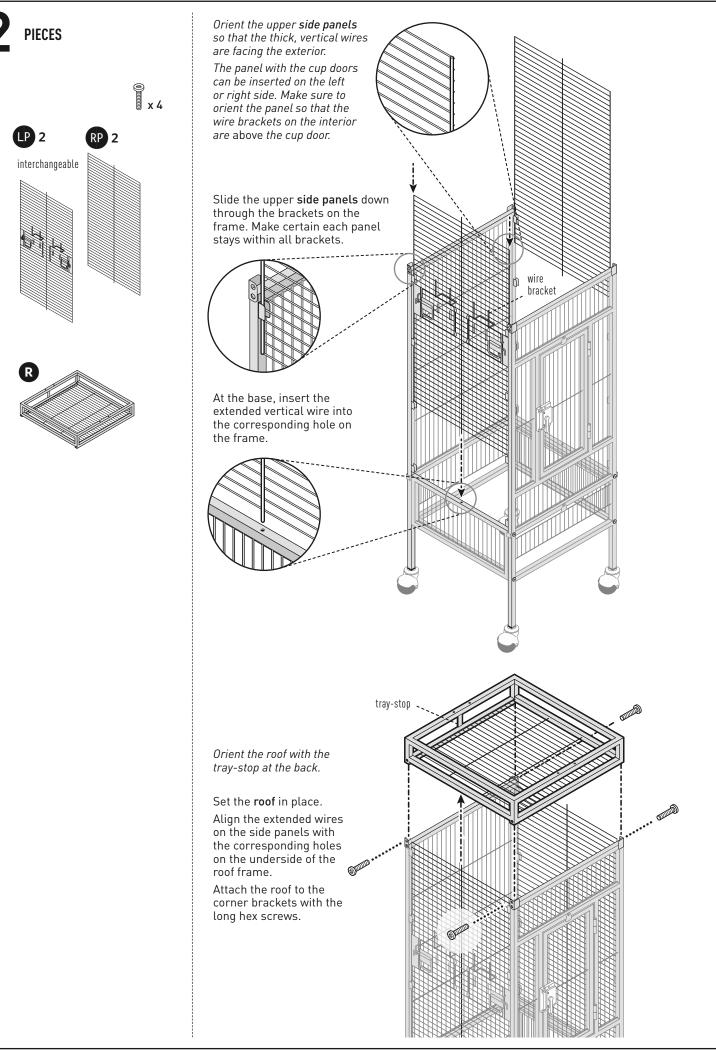
<u>PHONE</u> 1 (312) 243-3624

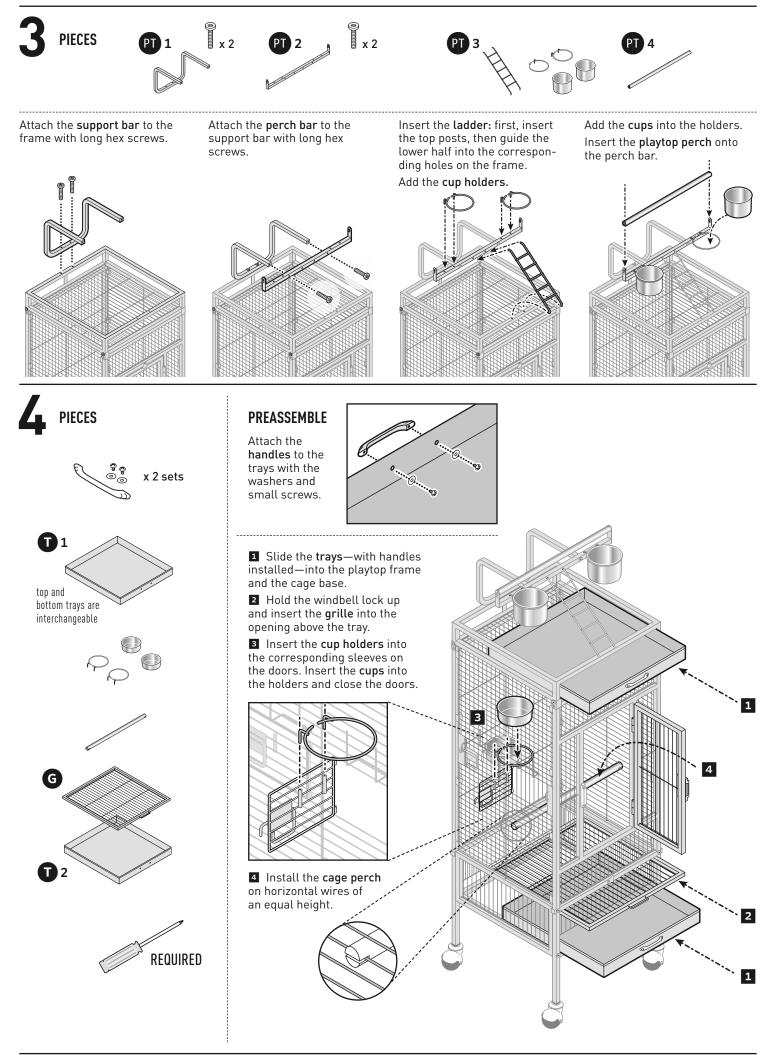
ONLINE www.prevuepet.com

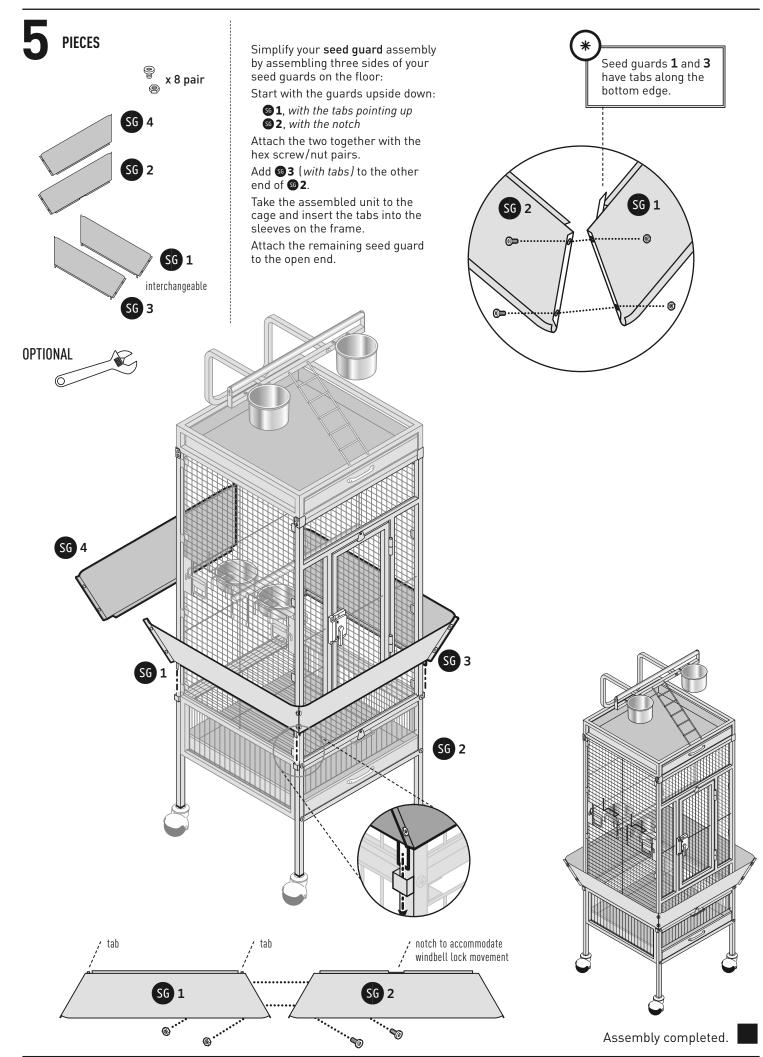
IL customer service @ prevuepet.com

TOOLS: Small Phillips or Flathead Screwdriver (required/not included) • Crescent Wrench (optional/not included) • For best results, follow Steps in order.









For more wonderful cages, toys, and accessories for cats, birds, chickens, rabbits, ferrets, dogs and small animals, visit www.prevuepet.com