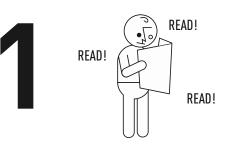


Z

For successful assembly of your MODEL #4701 Chicken Coop with Herb Planter

# Follow this pecking order



#### **READ THESE INSTRUCTIONS!**

If you've never followed instructions before, this is a good time to start! These tips have been compiled to lead you to a successful assembly. We know you can do this!


If you still run into trouble, you can call our Prevue Customer Service line at 1 (312) 243-3624.



#### FIND A LEVEL SURFACE

Build your coop on a flat surface and, with a friend, carry it to the location where it will be used. Assembling the coop on the flattest surface available will help you greatly when squaring up panels and aligning the roof panels.

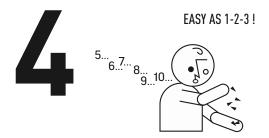




#### FIND A FRIEND (or GO IT ALONE—both are OK)

If you follow these steps, coop assembly will be easy for one person. But you may find a second person's assistance useful in some steps.

If you have to move the assembled coop to its final location, you will most certainly need assistance to protect the integrity of the structure.



### **COUNT CONTENTS OF HARDWARE PACKETS**

After unpacking all components, count the contents of the screw packets. Compare the counts against the Parts List on the next page. There should be at least one spare for each packet. If any packets are short, please contact Prevue or use your own appropriate-size replacements.



For successful assembly of your MODEL #4701 Chicken Coop with Herb Planter

## Follow this pecking order



For the comfort and health of your chickens, this coop size is most appropriate for 2 to 3 hens.

Use plastic or ceramic saucers or plastic tarp under all potted plants in the herb planter box to protect the wood from constant contact with moisture.

When moving the coop, remove the ramp and bar unit for safety.

#### CUSTOMER SUPPORT

Please contact Prevue Pet Products:

PHONE	1 (312) 243-3624
<u>ONLINE</u>	www.prevuepet.com
<b>EMAIL</b>	customerservice@prevuepet.com
These instructions are online, under the item's	
detail listing at www.prevuepet.com.	

To maintain the longevity of your purchase, we recommend that you periodically treat it with a non-toxic sealant and protect it with a tarp or other covering during extended periods of inclement weather.



For more wonderful cages, toys, and accessories for dogs, cats, birds, chickens, rabbits, ferrets and small animals, visit www.prevuepet.com



MODEL #4701 Chicken Coop with Herb Planter

PARTS LIST

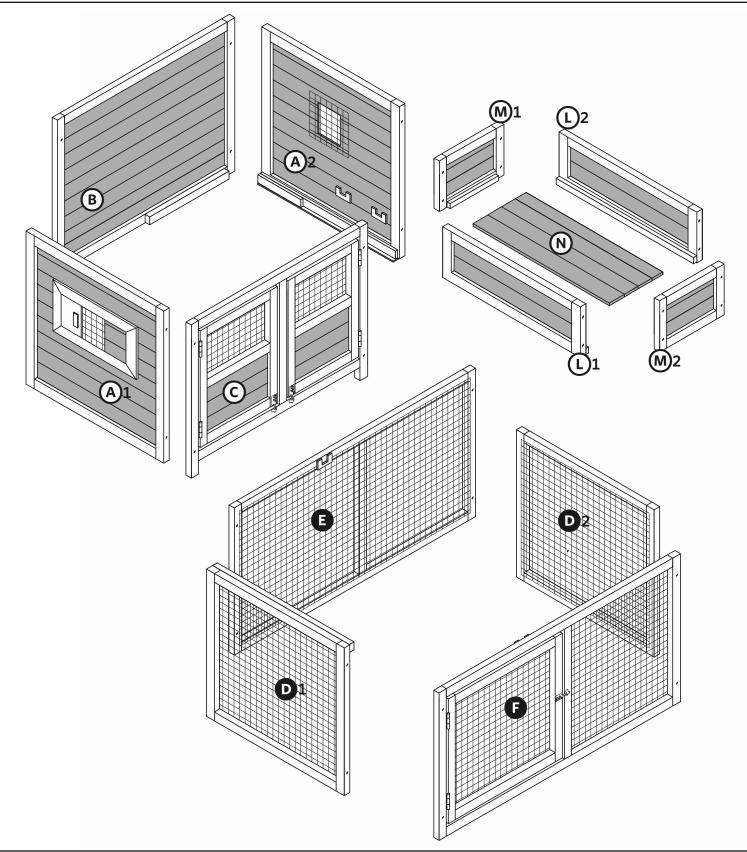
CUSTOMER SUPPORT

Please contact Prevue Pet Products:

**<u>PHONE</u>** 1 (312) 243-3624

**<u>ONLINE</u>** www.prevuepet.com

**EMAIL** customerservice@prevuepet.com





MODEL #4701 Chicken Coop with Herb Planter

PARTS LIST

CUSTOMER SUPPORT

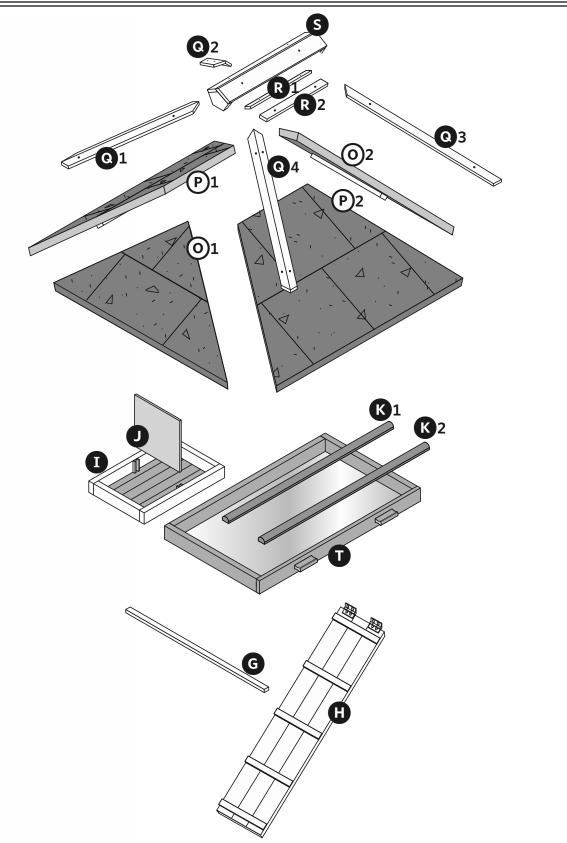
Please contact Prevue Pet Products:

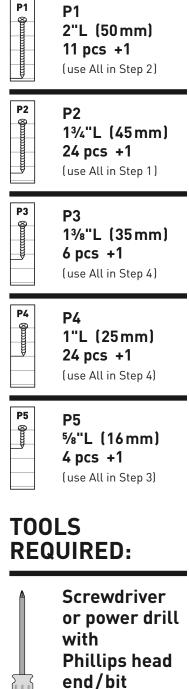
**<u>PHONE</u>** 1 (312) 243-3624

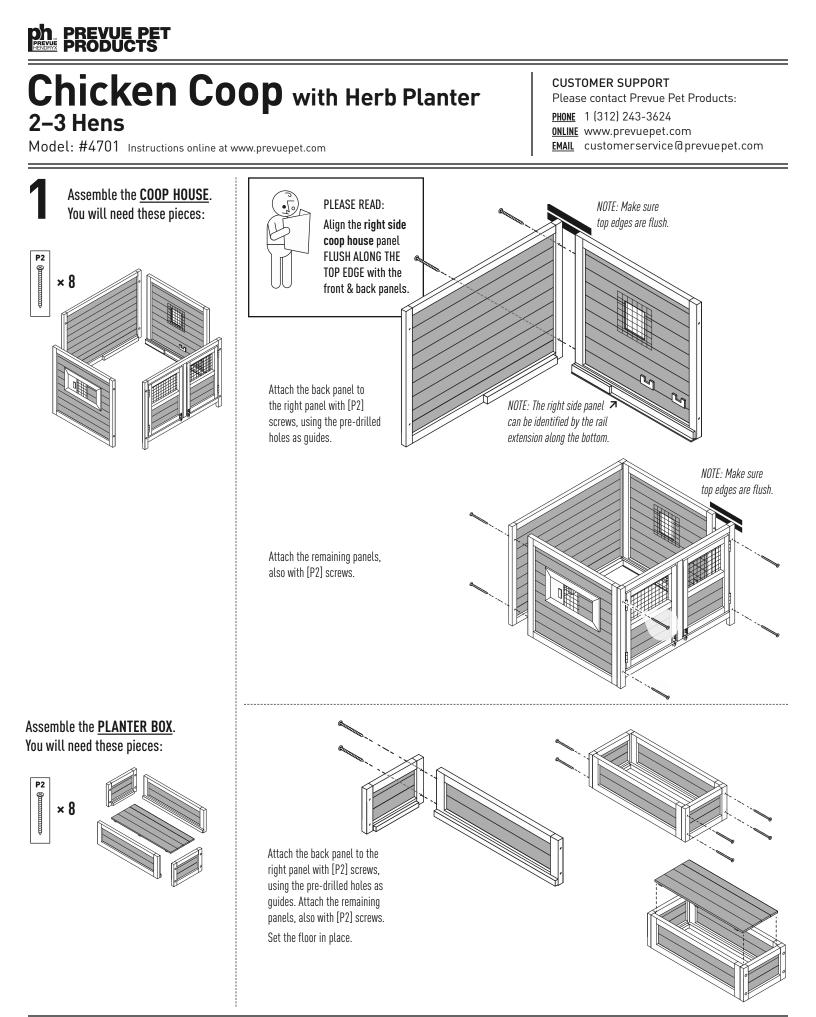
ONLINE www.prevuepet.com

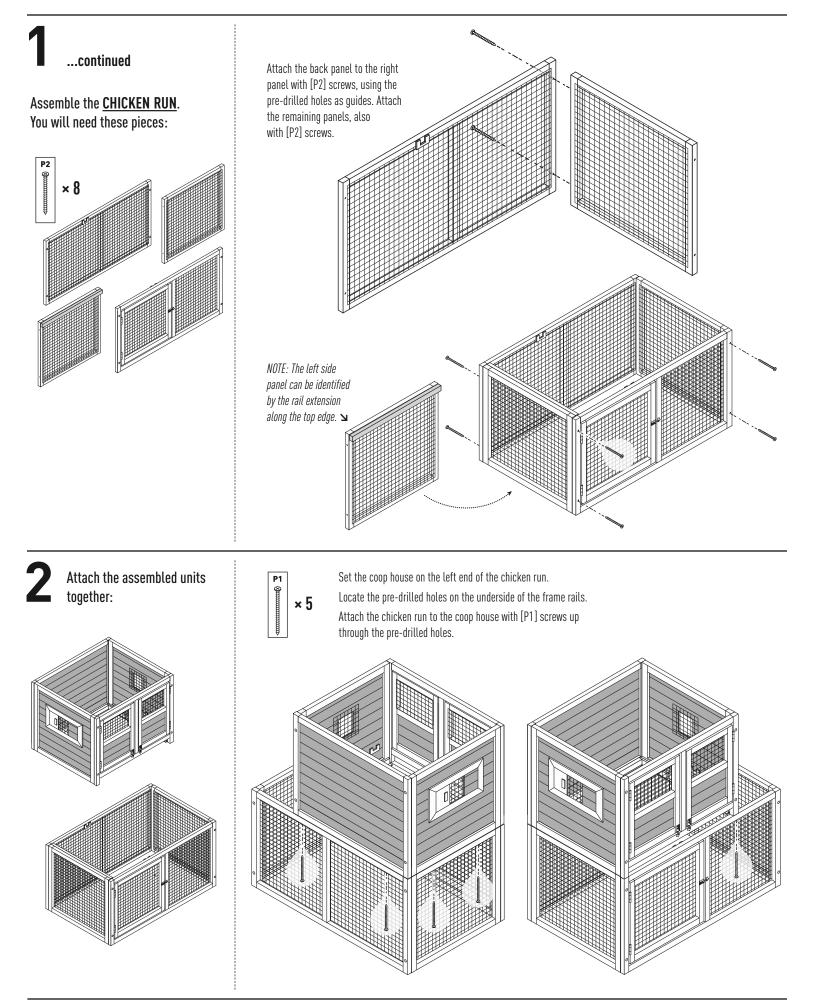
**EMAIL** customerservice@prevuepet.com

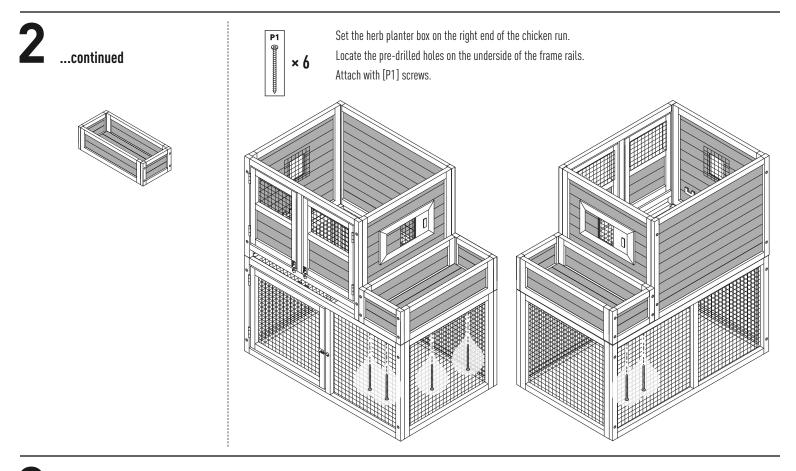
HARDWARE INCLUDED:



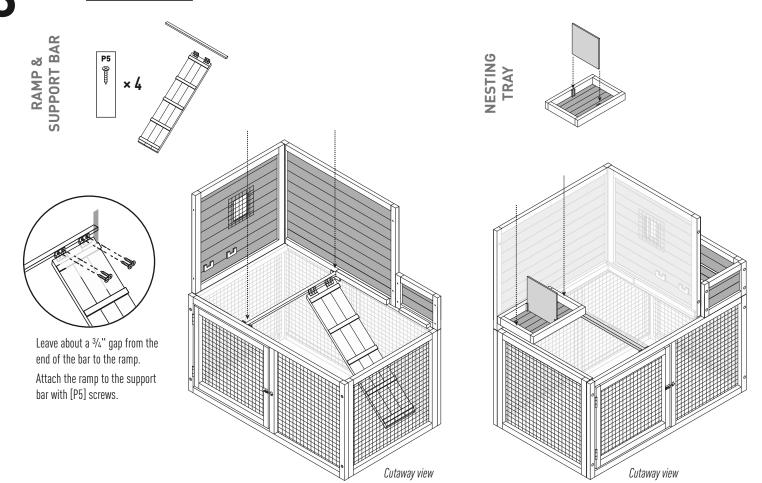


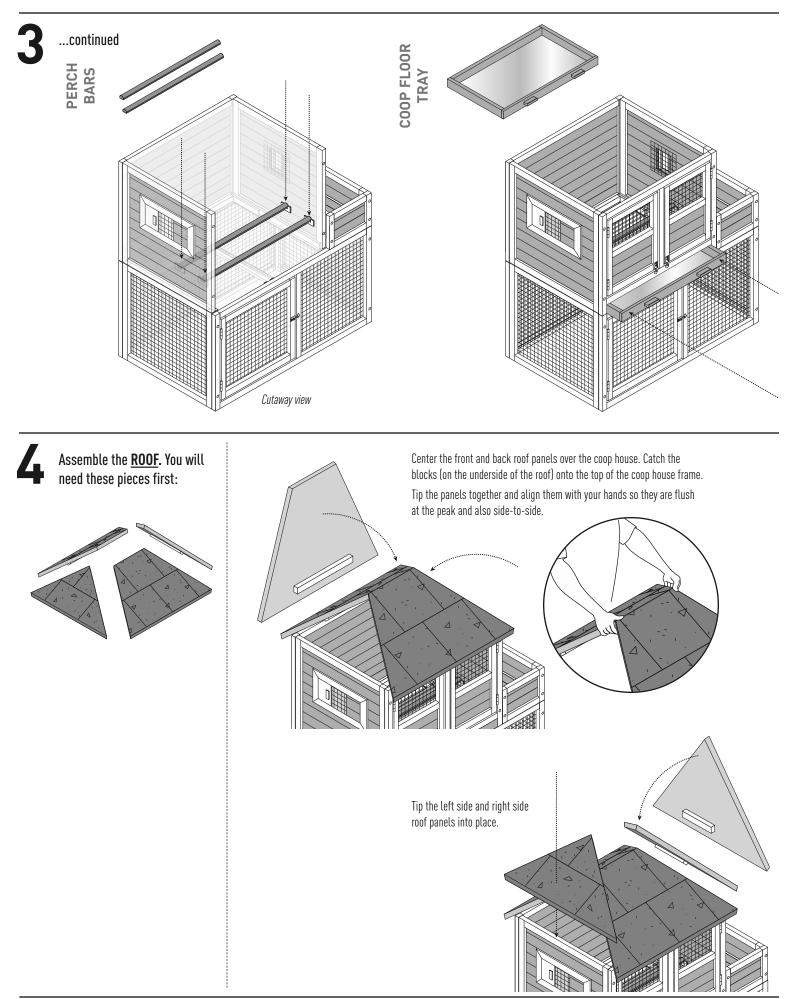






Install the  $\underline{\textbf{COOP COMPONENTS}}$  in this order:





Made in China for Prevue Pet Products, Inc., 224 N Maplewood Ave, Chicago IL 60612 USA • www.prevuepet.com • 1 [800] 243-3624 • customerservice @ prevuepet.com

