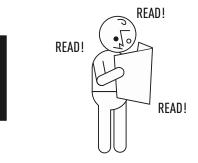




For successful assembly of the Playtop Home

Follow this flight path

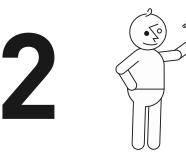
Instructions online at www.prevuepet.com



### **READ THESE INSTRUCTIONS!**

Follow the enclosed Assembly Steps for a successful outcome. If you still have questions, we're here to help. Please contact our Prevue Customer Service team via email at :

customerservice@prevuepet.com

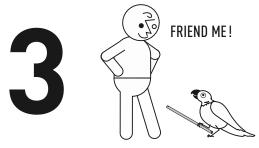


# **HELPFUL TOOLS**

A hex key tool is included. You will need a small **Phillips** or **flathead screwdriver** (not included) for attaching the handles to the trays. You may find a small **adjustable wrench** (not included) useful when assembling the seed guards.





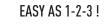


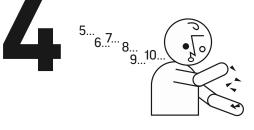
# GO IT ALONE or FIND A FRIEND

By following these steps in the order presented, most will find the assembly of this cage easy for one person. Some may find a second person's assistance helpful in some areas. If you're unsure, ask a friend to assist!



Look for this Partnership symbol throughout the instructions, marking the areas where we found it helpful to have assistance.





# **REVIEW ALL PARTS & HARDWARE**

After unpacking, review all parts and hardware and compare all components against the Parts List. Please contact the Prevue Customer Service team via email if any problems or issues arise :

 $customerservice {\tt dprevuepet.com}$ 



For successful assembly of the **Playtop Home** 

# Follow this flight path

Instructions online at www.prevuepet.com



# CARE FOR BIRDS

#### CAGE PLACEMENT

all color

Birds are sensitive to environmental conditions like heat, cold, drafts, and fumes. As you establish the location of your cage, make sure it is removed from areas with strong odors and fumes, like those found around air fresheners, kitchens, and gas appliances. Keep cages out of cold and drafty areas, and away from heat sources like furnaces, fireplaces, or kitchen appliances. Avoid areas with harsh or direct sunlight.

#### ACTIVITY TOYS

Birds rely on toys to reduce boredom and destructive behavior and to keep physically and mentally stimulated. Prevue offers a complete range of toys grouped under two lines and four categories.

**Playfuls**<sup>™</sup> incorporate a wide range of bird-safe shapes, colors, textures, materials and sizes. **Naturals**<sup>™</sup> consist of all-natural, sterilized, sustainable fibers, ropes, hardwoods, shells, and other natural materials.

Each line contains four categories of toys to satisfy the instinctual behaviors and activities of every bird size:

- **Physical & Mental:** Designed to provide exercise for the body and the mind, with elements to engage birds in problem-solving, manipulation, chewing, and balancing.
- Sound & Movement: Designed for aural and visual stimulation, with elements that are free-moving, noise-creating, reflective and bouncy.
- **Preen & Pacify:** Designed to function as stress-reducers, with a variety of materials and textures that engage birds in calming, comforting activity.
- Forage & Engage: Designed to satisfy a bird's instinctive need to search, root, uncover, extract, collect and nest. Many of these toys may be filled with treats or be replenished with fibers.

#### **TOY TIPS**

- To keep birds engaged with their toys, regularly introduce new and familiar toys into the cage environment on a monthly basis.
- Do not over-crowd the cage environment
- For new toys, supervise birds at play and observe their behavior.
- For existing toys, periodically inspect them for replenishment of fibers, or for replacement when worn or destroyed.

Check out all our toys at www.prevuepet.com

#### ACCESSORIES

We offer many accessories to promote your bird's well-being and upgrade the cage environment:

- Variable-shape perches for foot health
- Cage covers to quiet and calm birds at night
- Cuttlebones & mineral blocks for beak & nail grooming

Additional accessories, specifically for the #3153 Playtop model, include:

- #1046 Natural Branch Perch
- #12505 Good Night™ Cage Cover
- #1243/#1244 replacement stainless steel coop cups or #6404 Ceramic Cups/4-cup set

More accessories can be discovered at www.prevuepet.com

Perches and selected replacement parts are available for a nominal charge. Please contact Prevue customer service at: customerservice@prevuepet.com

#### TRAVEL CARRIERS

Always keep an appropriate-size travel carrier on hand for emergencies, travel or temporary housing when cleaning cages. Prevue offers several carrier styles — from backpack to soft case to durable steel. Visit www.prevuepet.com

#### CONTACT RESOURCES FOR PREVUE PET PRODUCTS

ONLINE www.prevuepet.com

**PHONE** +1 (312) 243-3624

- FAX +1 (312) 243-4224
- SOCIAL Facebook + Instagram



For more wonderful cages, toys, and accessories for birds, cats, chickens, rabbits, ferrets, dogs and small animals, visit **www.prevuepet.com** 







Instructions online at www.prevuepet.com

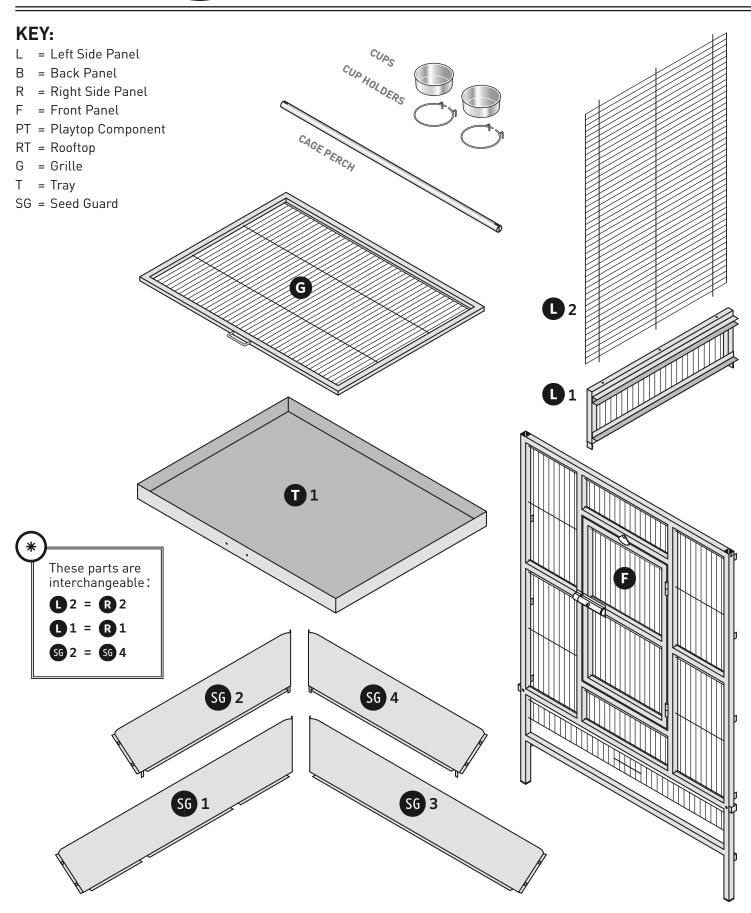
#### CUSTOMER SUPPORT

For assistance or replacement parts, please contact Prevue Pet Products:

 PHONE
 1 (312) 243 - 3624

 ONLINE
 www.prevuepet.com

 EMAIL
 customerservice@prevuepet.com









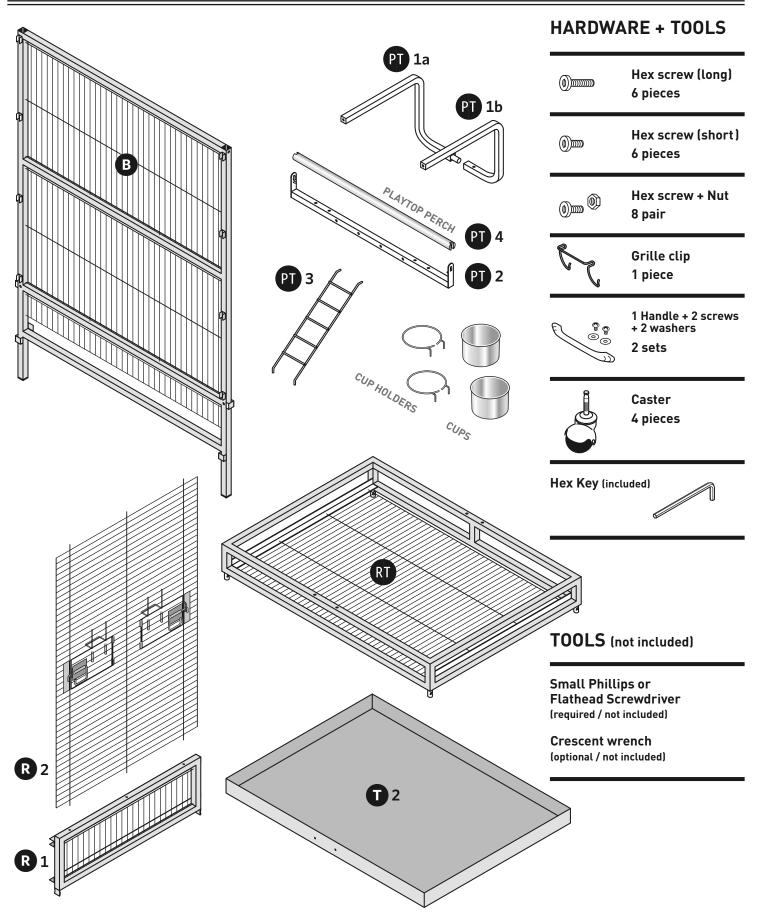
CUSTOMER SUPPORT

For assistance or replacement parts, please contact Prevue Pet Products:

**<u>PHONE</u>** 1 (312) 243-3624

ONLINE www.prevuepet.com

**EMAIL** customer service @ prevuepet.com





CUSTOMER SUPPORT

For assistance or replacement parts, please contact Prevue Pet Products:

PHONE1 (312) 243 - 3624ONLINEwww.prevuepet.com

**EMAIL** customer service @ prevuepet.com

TOOLS: Small Phillips or Flathead Screwdriver (required/not included) • Crescent Wrench (optional/not included) • For best results, follow Steps in order.

